

FITTING INSTRUCTIONS FOR MBP0034BK MIRROR BLANKING PLATES FOR YAMAHA YZF-R125/R25/R3 '19-



THIS KIT CONTAINS THE ITEMS PICTURED AND LABELLED BELOW. DO NOT PROCEED UNTIL YOU ARE SURE ALL PARTS ARE PRESENT.

Please note that the way the kit is packed does not necessarily represent the way of mounting to the bike

Please note that in cases where kits are packed with rubber washers holding the components onto the bolt – the rubber washers should be thrown away!

THE PARTS SHOWN MAY BE REPRESENTATIVE ONLY (FOR CLARITY OF INSTRUCTIONS ONLY)

Digital copies of these instructions are available to download from www.rg-racing.com

GENERAL TORQUE SETTINGS

M4 BOLT = 8Nm M5 BOLT = 12Nm M6 BOLT = 15Nm M8 BOLT = 20Nm M10 BOLT = 40Nm

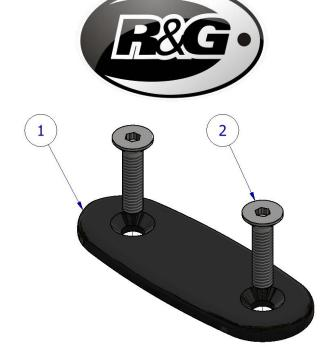
TOOLS REQUIRED

• Set of metric Allen keys to include 4 & 5mm A/F sizes.

This Kit Contains:

Item 1 = 2x MIRROR BLANKING PLATES (BLPM0092) Item 2 = 4x M6 x 25mm LONG COUNTERSUNK PLASTIC BOLTS

R&G



TM

FITTING INSTRUCTIONS



Picture 1



Picture 2



Picture 3



Picture 4



FITTING INSTRUCTIONS

- To fit the R&G mirror blanking plates, first, remove the 4x bolts securing the mirrors using a 5mm Allen key, as shown in picture 1.
- Keep the original rubber gaskets in place, ensuring the original mounting spacers are flush with the surface of the gaskets, as shown in picture 2.
- Now fit the blanking plates (item 1) in place of the mirrors, securing with the 4x M6 bolts (item 2) and a 4mm Allen key, as shown in picture 3. Be careful not to overtighten in order to prevent damage to the fairings or blanking plates.

ISSUE 1 02/04/2019 (FB)

CONSUMER NOTICE

The catalogue description and any exhibition of samples are only broad indications of the Products and R&G may make design changes which do not diminish their performance or visual appeal and supplying them in such state shall conform to the order. The Buyer acknowledges no representation or warranty (other than as to title) has been given or will apply to the Products other than those in R&G's order or confirmation and the Buyer confirms it has chosen the Products as being of merchantable quality and suitable for its particular purposes. Where R&G fits the Products or undertakes other services it shall exercise reasonable skill and care and rectify any fault free of charge unless the workmanship has been disturbed. The Buyer is responsible for ensuring that the warranty on the motorcycle is not affected by the fitting of the Products. On return of any defective Products R&G shall at its option either supply a replacement or refund the purchase money but shall not be liable if the Products have been modified or used or maintained otherwise than in accordance with R&G's or manufacturer's instructions and good engineering practice or if the defect arises from accident or neglect. Other than identified above and subject to R&G not limiting its liability for causing death and personal injury, it shall not be liable for indirect or consequential loss and otherwise its liability shall be limited to the amounts paid by the Buyer for the Products or the fitting or service concerned. These terms do not affect the Buyer's statutory rights.

R&G RACING RETURNS POLICY (NON-FAULTY GOODS)

Returns must be pre-authorised (if not pre-authorised the return will be rejected). Goods may only be returned direct to us if they were purchased direct from us (customer must prove if necessary). Otherwise to be returned to original vendor. Goods must be in re-sellable condition, in the opinion of R&G Racing. All returns are subject to a 25% restocking and handling fee (25% of the gross value exc. P&P – at the prevailing price at time of purchase). The customer must pay any and all carriage charges. No returns of discontinued products, unless within 14 days of purchase. This policy does not affect your statutory rights and does not refer to faulty goods.



NOTICE DE MONTAGE POUR MBP0034BK PLAQUE D'OBTURATION DE RÉTROVISEURS POUR YAMAHA YZF-R125/R25/R3 '19-



LE KIT CONTIENT LES ARTICLES EXPOSÉS CI-DESSOUS, VÉRIFIER QUE TOUTES LES PIÈCES SOIENT PRÉSENTES AVANT DE PROCÉDER AU MONTAGE.

La façon dont le kit est emballé ne correspond pas forcément à la façon de monter les pièces sur la moto.

Notez que si les kits sont emballés avec des rondelles en caoutchouc servant à tenir les composants, ces rondelles doivent être jetées !

THE PARTS SHOWN MAY BE REPRESENTATIVE ONLY (FOR CLARITY OF INSTRUCTIONS ONLY)

Digital copies of these instructions are available to download from <u>www.rg-racing.com</u>

VALEURS DE SERRAGE RECOMMANDEES

M4 BOULON = 8Nm M5 BOULON = 12Nm M6 BOULON = 15Nm M8 BOULON = 20Nm M10 BOULON = 40Nm

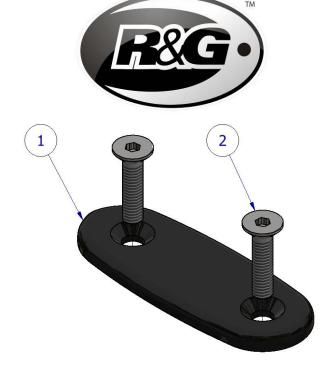
OUTILS REQUIS

• Clés Allen 4 & 5mm.

Le kit contient:

Article 1 = 2x PLAQUES D'OBTURATION DE RÉTROVISEURS (BLPM0092) Article 2 = 4x M6 x 25mm BOULONS

R&G Unit 1, Shelley's Lane, East Worldham, Alton, Hampshire, GU34 3AQ Tel: +44 (0)1420 89007 Fax: +44 (0)1420 87301 www.rg-racing.com Email: info@rg-racing.com Page 5 of 7



NOTICE DE MONTAGE

- Pour monter les plaques d'obturation R&G, commencez par enlever les 4 boulons fixant les rétroviseurs, en utilisant une clé Allen 5mm, voir photo 1.
- Gardez les joints en caoutchouc d'origine en place, en veillant à ce que les entretoises d'origine affleurent la surface des joints, voir photo 2.
- A présent, monter les plaques d'obturation (article 1) à la place des rétroviseurs, en fixant les 4 boulons M6 (article 2) et une clé Allen 4mm, voir photo 3. Attention à ne pas trop serrer, afin d'éviter tout dommage sur le carénage et les plaques d'obturation.

ISSUE 1 02/04/2019 (FB)

CONSUMER NOTICE

The catalogue description and any exhibition of samples are only broad indications of the Products and R&G may make design changes which do not diminish their performance or visual appeal and supplying them in such state shall conform to the order. The Buyer acknowledges no representation or warranty (other than as to title) has been given or will apply to the Products other than those in R&G's order or confirmation and the Buyer confirms it has chosen the Products as being of merchantable quality and suitable for its particular purposes. Where R&G fits the Products or undertakes other services it shall exercise reasonable skill and care and rectify any fault free of charge unless the workmanship has been disturbed. The Buyer is responsible for ensuring that the warranty on the motorcycle is not affected by the fitting of the Products. On return of any defective Products R&G shall at its option either supply a replacement or refund the purchase money but shall not be liable if the Products have been modified or used or maintained otherwise than in accordance with R&G's or manufacturer's instructions and good engineering practice or if the defect arises from accident or neglect. Other than identified above and subject to R&G not limiting its liability for causing death and personal injury, it shall not be liable for indirect or consequential loss and otherwise its liability shall be limited to the amounts paid by the Buyer for the Products or the fitting or service concerned. These terms do not affect the Buyer's statutory rights.

R&G RACING RETURNS POLICY (NON-FAULTY GOODS)

Returns must be pre-authorised (if not pre-authorised the return will be rejected). Goods may only be returned direct to us if they were purchased direct from us (customer must prove if necessary). Otherwise to be returned to original vendor. Goods must be in re-sellable condition, in the opinion of R&G Racing. All returns are subject to a 25% restocking and handling fee (25% of the gross value exc. P&P – at the prevailing price at time of purchase). The customer must pay any and all carriage charges. No returns of discontinued products, unless within 14 days of purchase. This policy does not affect your statutory rights and does not refer to faulty goods.

R&G Unit 1, Shelley's Lane, East Worldham, Alton, Hampshire, GU34 3AQ Tel: +44 (0)1420 89007 Fax: +44 (0)1420 87301 <u>www.rg-racing.com</u> Email: <u>info@rg-racing.com</u>



MONTAGEANLEITUNG FÜR MBP0034BK SPIEGEL-VERSCHLUSSPLATTEN YAMAHA YZF-R125/R25/R3 '19-



THIS KIT CONTAINS THE ARTIKELS ABBILDUNGD AND LABELLED BELOW. DO NOT PROCEED UNTIL YOU ARE SURE ALL PARTS ARE PRESENT.

Hinweis: Die Verpackung der Teile stellt nicht die Reihenfolge der Montage dar.

Hinweis für Kits mit Plastikunterlegscheiben an den Schrauben – Diese Plastikunterlegscheiben werden nicht für den Einbau benötigt!

DIE ABGEBILDETEN TEILE DIENEN LEDIGLICH ZUR ERKLÄRUNG.

Eine digitale Version dieser Montageanleitung kann auf folgender Seite heruntergeladen werden: <u>www.rg-racing.com</u>

ALLGEMEINE ANZUGSDREHMOMENT

M4 SCHRAUBE = 8Nm M5 SCHRAUBE = 12Nm M6 SCHRAUBE = 15Nm M8 SCHRAUBE = 20Nm M10 SCHRAUBE = 40Nm

SIE BENÖTIGEN FOLGENDES WERKZEUG

• Satz Inbusschlüssel inkl. 4 & 5 mm Inbusschlüssel

Inhalt des Kits:

Artikel 1 = 2x SPIEGEL-VERSCHLUSSPLATTEN (BLPM0092)

R&G

Unit 1, Shelley's Lane, East Worldham, Alton, Hampshire, GU34 3AQ Tel: +44 (0)1420 89007 Fax: +44 (0)1420 87301 <u>www.rg-racing.com</u> Email: <u>info@rg-racing.com</u>



Artikel 2 = 4x M6 x 25mm SENKSCHRAUBEN AUS KUNSTSTOFF

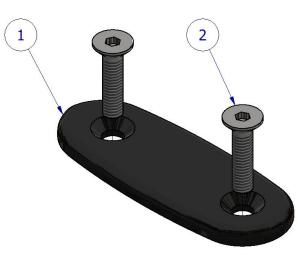


Abbildung 3

Abbildung 4

MONTAGEANLEITUNG

- Um die R&G Spiegel-Verschlussplatten montieren zu können, entfernen Sie zuerst die 4 Schrauben, die die Spiegel befestigen mit einem 5mm Inbusschlüssel – siehe Abbildung 1.
- Die original Gummidichtungsringe in Position halten und darauf achten, dass die original Montage-Distanzhalter bündig mit der Oberfläche der Dichtungen sind wie in Abbildung 2 abgebildet.
- Jetzt die Spiegel-Verschlussplatten (Artikel 1) anstelle der Spiegel montieren und die 4x M6 Schrauben (Artikel 2) mit einem 4mm Inbusschlüssel befestigen wie in Abbildung 3 abgebildet. Bitte darauf achten, dass Sie sie nicht überziehen – dies kann zu einer Beschädigung der Verkleidung oder Spiegel-Verschlussplatten führen.

AUSGABE 1 02/04/2019 (FB)

CONSUMER NOTICE

The catalogue description and any exhibition of samples are only broad indications of the Products and R&G may make design changes which do not diminish their performance or visual appeal and supplying them in such state shall conform to the order. The Buyer acknowledges no representation or warranty (other than as to title) has been given or will apply to the Products other than those in R&G's order or confirmation and the Buyer confirms it has chosen the Products a being of merchantable quality and suitable for its particular purposes. Where R&G fits the Products or undertakes other services it shall exercise reasonable skill and care and rectify any fault free of charge unless the workmanship has been disturbed. The Buyer is responsible for ensuring that the warranty on the motorcycle is not affected by the fitting of the Products. On return of any defective Products R&G shall at its option either supply a replacement or refund the purchase money but shall not be liable if the Products have been modified or used or maintained otherwise than in accordance with R&G's or manufacturer's instructions and good engineering practice or if the defect arises from accident or neglect. Other than identified above and subject to R&G not limiting its liability for causing death and personal injury, it shall not be liable for indirect or consequential loss and otherwise its liability shall be limited to the amounts paid by the Buyer for the Products or the fitting or service concerned. These terms do not affect the Buyer's statutory rights.

R&G RACING RETURNS POLICY (NON-FAULTY GOODS)

Returns must be pre-authorised (if not pre-authorised the return will be rejected). Goods may only be returned direct to us if they were purchased direct from us (customer must prove if necessary). Otherwise to be returned to original vendor. Goods must be in re-sellable condition, in the opinion of R&G Racing. All returns are subject to a 25% restocking and handling fee (25% of the gross value exc. P&P – at the prevailing price at time of purchase). The customer must pay any and all carriage charges. No returns of discontinued products, unless within 14 days of purchase. This policy does not affect your statutory rights and does not refer to faulty goods.

R&G Unit 1, Shelley's Lane, East Worldham, Alton, Hampshire, GU34 3AQ Tel: +44 (0)1420 89007 Fax: +44 (0)1420 87301 <u>www.rg-racing.com</u> Email: <u>info@rg-racing.com</u>